Customer Service

Three Ways to Order:

By Phone: (03) 9798 5355

By Fax: (03) 9798 3733

By Email: orders@ballaustralia.com

Nebsite:

www.ballaustralia.com

Address

35 Westernport Hwy. Skve. Vic. 3977

Sales Team

NATIONAL SALES MNGR:

Anthony Collins

Phone: 0402 155 356

onyc@ballaustralia.com

NORTHERN SALES MNGR:

rett Harris

Phone: 0412 877 341

retth@ballaustralia.cor

SOUTHERN SALES MNGR:

Dawn Brand

Phone: 0432 685 892

awnb@ballaustralia.com

WESTERN SALES MNGR: SA, WA, NT & TAS.

David Eaton

Phone: 0417 876 02

davide@ballaustralia.com



Rethink your mix program with new Plug & Play combos!



Lovin' It p.4



ALL-SEED, ALL-PROVEN, ALL YOU NEED



Trending now!
Easy, fresh, fun combos that deliver



Plug & Play with combo complete confidence!

- Superior, high-impact genetics plus recipe and culture support.
- Programmable finish times to hit store set dates.
- of when to sow, grow and ship.

GOOD FOR RETAILERS: BIG

- Ready-to-use options from value priced to upscale designer blends.
- shoppers!

GOOD FOR CONSUMERS: CHOICES FOR SPRING, SUMMER & AUTUMN

- today's shopper.
- colour blooms.

Every Plug & Play seed is tested over and over to prove that it delivers unstoppable performance from bench to store to garden. Trialing in saleable sizes begins in our research greenhouses and in our outdoor Summer containers. But we don't stop there - every potential introduction heads out to commercial greenhouses and to real-life gardens. It's only when our customers give the combos they've seen in action two thumbs up, that they move into the lineup.

Your Instant Garden

Plug & Play

Combos

perfect

move you

seamlessly

from plant to

Grow and sell every

GOOD FOR GROWERS: EASY. ECONOMICAL PRODUCTION

You're always in complete control

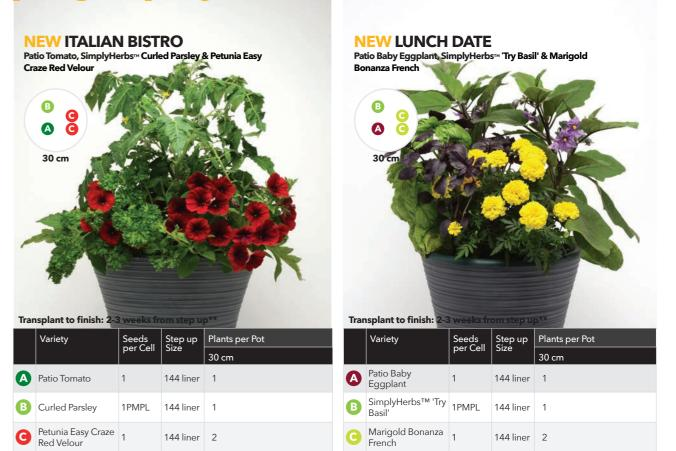
RETAIL SHOWS = BIG SALES

- On-trend colours that sell.
- The perfect magnet for repeat
- Easy, grab 'n go gardens appeal to
- Lots of instant, long-lasting, multi-
- enhance every décor.

• Balanced, attractive combos to NEW **Lemon Dream** p. 15

BallAustralia

plug & play combos



GROW YOUR SALES WITH NEW PLUG & PLAY COMBOS WITH VEGETABLES AND HERBS



IMPORTANT: All varieties in each Plug & Play combo must be transplanted at the same time in order to finish at the same time. Sow times will vary. Timing assumes correct daylength and active growing temperatures; finish for late Spring/Summer



VALUE

PLUG & PLAY COMBOS

EASY, MULTI-COLOR **MAGIC IN ONE POT!**

Easy to make...easier to sell


Designer look for pots & baskets

Target to your "Value" programs for Spring & Summer

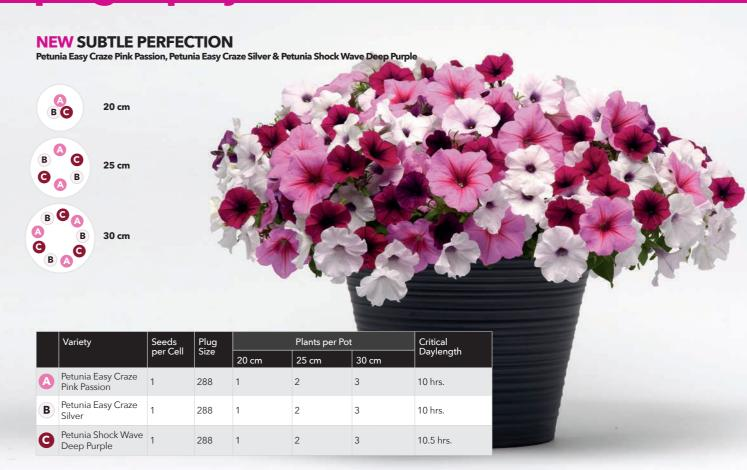
Individual varieties sold

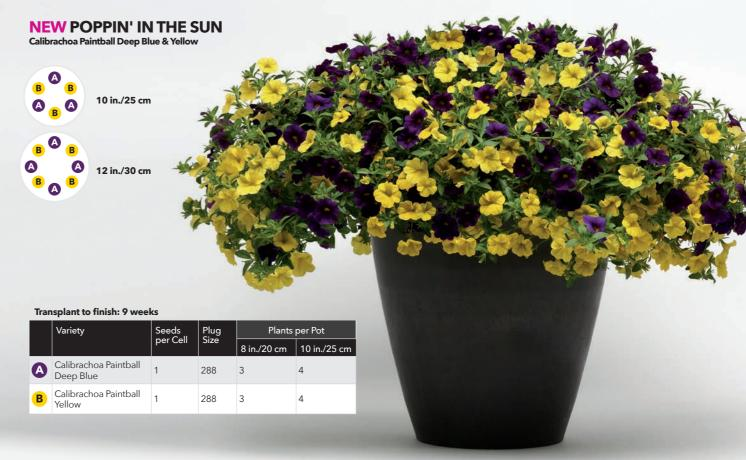
separately.





plug & play combos











FLY ME TO THE MOON

Petunia Easy Craze Burgundy Velour, White & Neon Rose









	Variety	Seeds	Plug Size		Plants per Pot	Critical	
		per Cell	Size	20 cm	25 cm	30 cm	Daylength
A	Petunia Easy Craze Burgundy Velour	1	288	1	2	3	10.5 hrs.
B	Petunia Easy Craze White	1	288	1	2	3	10 hrs.
9	Petunia Easy Craze Neon Rose	1	288	1	2	3	10 hrs.

BallAustralia

BallAustralia

288 2

DUSK TO DAWN

Petunia Easy Craze Plum Vein & Petunia Shock Wave Pink Vein







A Petunia Easy Craze Plum Vein

B Petunia Shock Wave Pink Vein 1



B	B 25 cm B 30 cm	n & Pink Sha	ades					
В	B							
В	Variety	Seeds	Plug		Plants per Po	t	Critical	
B	A	Seeds per Cell	Plug Size	20 cm	Plants per Po 25 cm	t 30 cm	Critical Daylength	
B (A)	A	per Cell	Plug Size	20 cm			Critical Daylength	



11 hrs.

10.5 hrs.

25 cm



288 2

TWINKLE TWINKLE

Petunia Easy Craze Burgundy Star & Petunia Shock Wave Coconut







EVENING IN RIO Petunia Easy Craze Violet & Neon Rose









	Variety	Seeds Plug			Critical		
		per Cell Siz	Size	20 cm	25 cm	30 cm	Daylength
A	Petunia Easy Craze Violet	1	288	2	3	4	10 hrs.
B	Petunia Easy Craze Neon Rose	1	288	2	3	4	10 hrs.

OPPOSITES ATTRACT



A Petunia Easy Craze Burgundy Star

Petunia Shock Wave Coconut





10.5 hrs.

COCO COLADA Petunia Shock Wave Coconut & Coral Crush







30 cm



	Variety	Seeds Plug per Cell Size			Critical		
		per Cell 3	Size	20 cm	25 cm	30 cm	Daylength
A	Petunia Shock Wave Coconut	1	288	2	3	4	10.5 hrs.
В	Petunia Shock Wave Coral Crush	1	288	2	3	4	10 hrs.

288

RED, WHITE & BLUES

Petunia Shock Wave Coconut, Denim & Red









Petunia Shock Wave Coconut

Petunia Shock Wave Denim

Petunia Shock Wave Red



THE FLAG

Petunia Easy Craze Red, White & Blue









	,		Size		DI		
		per Cell	Size	20 cm	25 cm	30 cm	Daylength
A	Petunia Easy Craze Red	1	288	1	2	3	10 hrs.
B	Petunia Easy Craze White	1	288	1	2	3	10 hrs.
G	Petunia Easy Craze Blue	1	288	1	2	3	10.5 hrs.

AFTER DARK

Petunia Easy Craze Burgundy Velour & Neon Rose







	Variety	Seeds	Plug		Critical		
		per Cell	Size	20 cm	25 cm	30 cm	Daylength
A	Petunia Easy Craze Burgundy Velour	1	288	2	3	4	10.5 hrs.
В	Petunia Easy Craze Neon Rose	1	288	2	3	4	10 hrs.

SEEING STARS

Petunia Easy Craze Burgundy Star & Neon Rose







	Variety	ety Seeds Plug per Cell Size			Critical			
		per Cell	Size	20 cm	25 cm	30 cm	Daylength	
A	Petunia Easy Craze Burgundy Star	1	288	2	3	4	10 hrs.	
B	Petunia Easy Craze Neon Rose	1	288	2	3	4	10 hrs.	

SURFIN' SAFARI

Petunia Shock Wave Coral Crush & Denim



AB**A**







PREMIUM

PLUG & PLAY COMBOS WITH PREMIUM ANNUALS

DRAMATIC UPSCALE COMBOS ARE **NOW IN EASY REACH!**

WOW your décorconscious consumers

Popular & unique seed items make a statement at retail & on home patios

"Premium" standouts deliver endcap or frontof-store appeal.

Individual varieties sold separately.

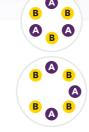
IMPORTANT:

All varieties in each Plug & Play combo must be transplanted at the same time in order to finish at the same time. Sow times will vary.





	Variety	Seeds	Plug Size	Plants	per Pot
		per Cell	Size	20 cm	25 cm
A	Calibrachoa Paintball Deep Blue	1	288	3	4
B	Calibrachoa Paintball Yellow	1	288	3	4



PanAmerican Seec.

plug & play combos





IMPORTANT: All varieties in each Plug & Play combo must be transplanted at the same time in order to finish at the same time. Sow times will vary.

PREMIUM

PLUG & PLAY COMBOS WITH **PERENNIALS**

Perfect for Summer & Autumn sales

All-perennial combos feature first-yearflowering, mid-season varieties

Individual varieties sold separately.

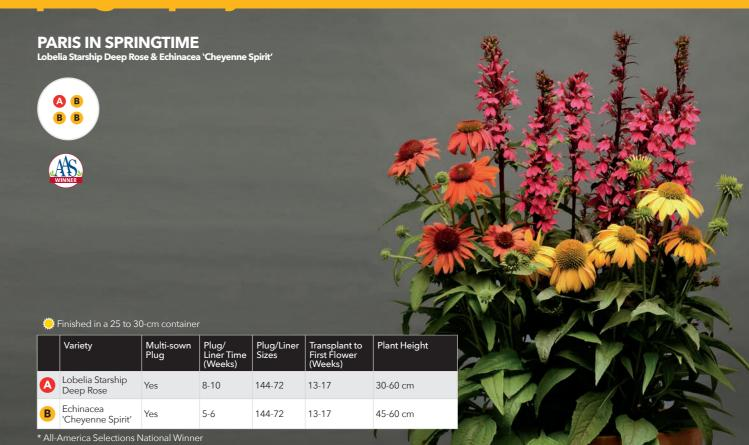
IMPORTANT:

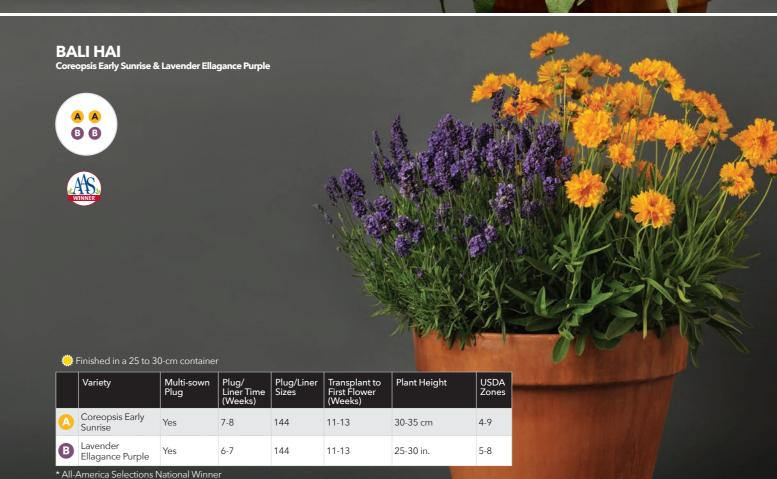
All varieties in each Plug & Play combo must be transplanted at the same time in order to finish at the same time. Sow times will vary.





plug & play combos







BallAustralia

SYDNEY SPARKLER Gaura 'Sparkle White' & Echinacea Pow Wow Wild Berry





10.0			1967	Cultivation and		
	Variety	Multi-sown Plug	Plug/ Liner Time (Weeks)	Plug/Liner Sizes	Transplant to First Flower (Weeks)	Plant Height
A	Gaura 'Sparkle White'	Yes	5	144	7-8	30-60 cm
B	Echinacea PowWow Wild	Yes	5-6	144	13-17	40-50 cm
						1111

kev arower tips



Start out right!

The first step in defining the Plug & Play combination pot starts on the planting line. Follow the recipes and planting diagrams for best success. Plug size, number and planting position is key.

Next up is PGR application, specifically for multi-species combinations.

Easy

does it!

We recommend the following for the best toned and fully mixed multi-species combination finish.


PASSION FOR POMPEII Lobelia Starship Scarlet & Echinacea 'Cheyenne Spirit'





- 👯	-inished in a 25 to 30-cm container								
	Variety	Multi-sown Plug	Plug/ Liner Time (Weeks)	Plug/Liner Sizes	Transplant to First Flower (Weeks)	Plant Height			
A	Lobelia Starship Scarlet	Yes	7-9	144	12-16	30-60 cm			
В	Echinacea 'Cheyenne Spirit'	Yes	5-6	144	13-17	45-60 cm			

BallAustralia





After 3 weeks











PLUG SIZE: Every Plug & Play recipe takes each ingredient's growth rate and flower timing into consideration. Larger inputs are used when necessary to obtain the best balance of growth and flowering.

PLUG NUMBER: It is important to use the right ratio of inputs, just as with vegetative intermingled combos. The correct number of plugs per component leads to the best balanced combination finish.

PLUG POSITIONING: Plant your plugs halfway between the middle of the pot and the rim. A tight circle of plugs is key to getting the intermingled look desired in a multi-plant combination. Planting at the rim results in a "clumpy," less intermingled look. All varieties in each Plug & Play combo are transplanted at the same time in order to finish at the same time. Sow times may vary.

NOTE: In multi-species combos, shear Paintball plugs before transplanting.

PGRS*: Daminozide spray at 2,500 to 5,000 ppm (depending on your conditions) 1 week after transplant, followed by a second daminozide spray 7 to 10 days later. Daminozide will allow the axils to expand, versus a paclobutrazol treatment which can lock up auxiliary branching. The result is controlled growth early, while still allowing good branching for the combination's development.

When plants grow to the rim and begin to fill the pot, switch to a repeated low rate paclobutrazol drench at 1 to 2 ppm (depending on your conditions). Go easy - too high a rate for the paclobutrazol drench can stop the nonpetunia components and lead to a bad mix result.

*Rates are based on trials in the northern U.S.

